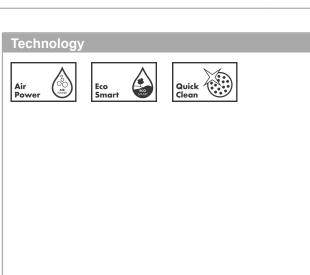
# consists of: single lever basin mixer for concealed installation wall-mounted, waste set projection 225 mm

Article Number: 72111000

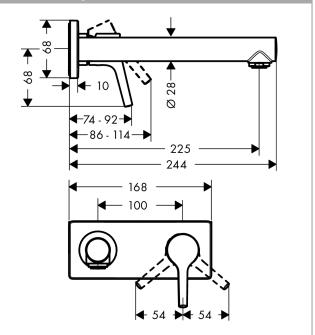
- · normal spray
- · flow rate at 3 bar: 5 l/min
- · ceramic cartridge
- · temperature limitation adjustable
- $\cdot$  suitable for continuous flow water heaters
- · non-closing waste set
- · material waste set: metal
- · connection type: basic set
- · connection dimension: DN15
- handle can be positioned on the right or left, depends on the basic set installation

#### Product image





#### Scale drawing



### hansgrohe

#### Talis S Single lever basin mixer for concealed installation wall-mounted with spout 22.5 cm

Description

product features

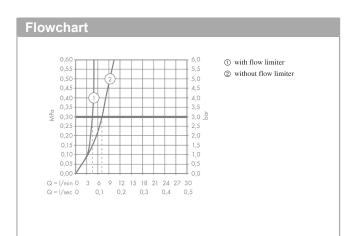
Surfaces: Chrome



### hansgrohe

## Talis SSingle lever basin mixer for concealed installation wall-mounted with spout 22.5 cmSurfaces: ChromeArticle Number: 72111000





## Talis SSingle lever basin mixer for concealed installation wall-mounted with spout 22.5 cmSurfaces: ChromeArticle Number: 72111000



