

Talis E

Single lever basin mixer for concealed installation wall-mounted with spout 22.5 cm $\,$

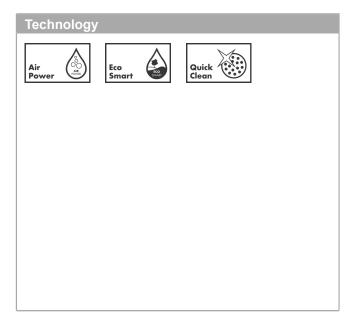




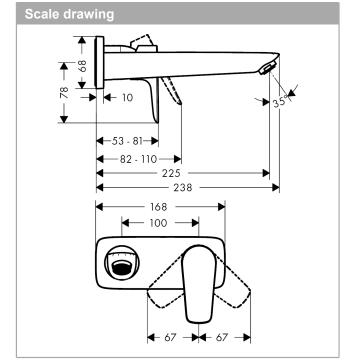
Description

product features

- · consists of: single lever basin mixer for concealed installation wall-mounted, waste set
- · projection 225 mm
- · normal spray
- · flow rate at 3 bar: 5 l/min
- ceramic cartridge
- · temperature limitation adjustable
- · suitable for continuous flow water heaters
- · non-closing waste set
- · material waste set: metal
- · connection type: basic set
- · connection dimension: DN15
- · handle can be positioned on the right or left, depends on the basic set installation



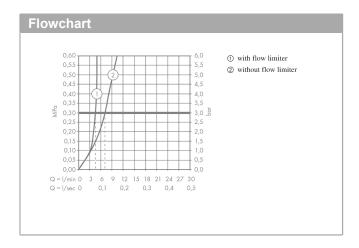






Talis E
Single lever basin mixer for concealed installation wall-mounted with spout 22.5 cm
Surfaces: Matt Black Article Number: 71734670







Talis E

Single lever basin mixer for concealed installation wall-mounted with spout 22.5 cm Surfaces: Matt Black Article Number: 71734670



